



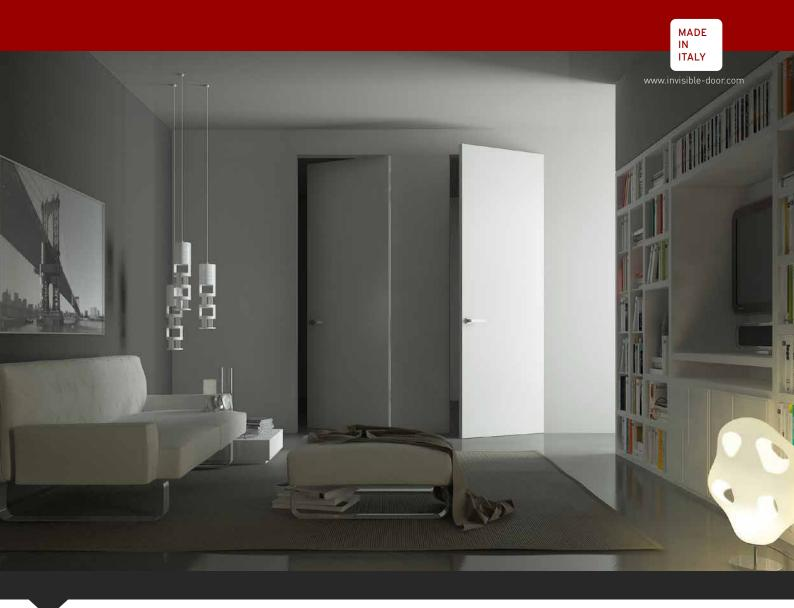
Invisible-door produces and sells directly online frameless hinged doors, flush to the wall sliding doors, invisible access panels and invisible wardrobes.

Our product are the best solution to close and hide any recess or closet (meters, headers, inspectionable spaces, concealed closets), or to build a flush-towall door perfectly integrated. Closures are MADE TO MEASURE and delivered ready for varnishing or already lacquered, both for masonry and plasterboard walls. Flush-to-wall access panels can be opened from the outside thanks to a push-pull opening system. Invisible doors, instead, can be opened from both sides and come standard with a magnetic lock suitable for any handle. The GALLERY shows some samples of standard models and the SHOP will allow you to order online, and in just a few clicks, the panel or the doaor you may need. For further information or to request a custom quote please contact us at info@invisible-door.com



Hinged doorsp. (02
Sliding doorsp.	11
Access panelsp.	15
Invisible wardrobesp.	18





Hinged doors



Hinged door

The Invisible-door flush hinged door is the ideal product for a seamless wall to door continuity, thanks to a frame perfectly integrated with both masonry and plasterboard, to the use of rollaway adjustable hinges and total lack of external door frames

Finishes

It is proposed standard with a protective water based prime coat, leaving up to the client or designer's expressive freedom the decision if finishing it like the wall it is built in or enhancing its geometry with special finishing and covering. Upon request the door is supplied lacquered or in wood.

Available sizes

Our invisible hinged door is available in standard sizes (600-700-800 mm width and 2100 mm height), guaranteeing maximum convenience, and in customized sizes for total design freedom. Full height models are also available, as well as models without upper beam, pivot doors and double door panel types.

For further informations please visit www.invisible-door.com







aluminium frame

adjustable hinges

magnetic lock






Flush door 80x210 with invisible handle lined with wallpaper







Flush door 80x210 with invisible handle lined with wallpaper





The invisible handle guarantees extreme formal cleansing, maximizing the features of the invisible-door panel.





Flush pivot door 120x270 without upper beam







The pivot door allows to close a wide passageway without adopting double door solutions.





Custom size hinged door lacquered as the wall







Hinged door 80x210 with decorative frames







Hinged door 70x210 integrated in the boiserie







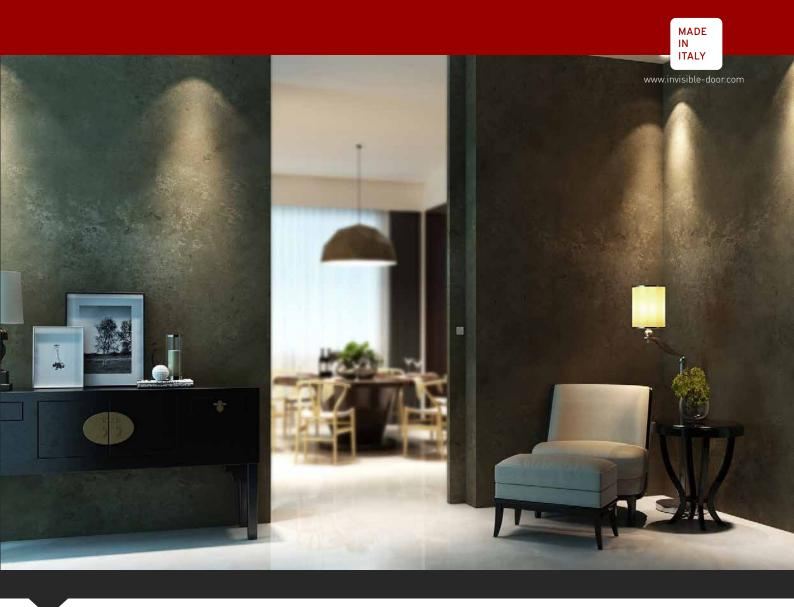
Lacquered hinged doors



The invisible-door products can be lacquered in white or in any other sample color.







-Sliding doors



Sliding door

The Invisible-door sliding door is the ideal solution to eliminate the presence of the door casings. The door slides completely into the wall with a silent and fluid movement guaranteed by the proven pocket door frame.

Finishes

It is proposed standard with a protective water based prime coat, ready to be painted or covered with wallpapers.

Upon request the door is supplied lacquered or in wood.

Dimensioni disponibili


Our invisible sliding door is available in standard sizes (600-700-800 mm width and 2100 mm height), guaranteeing maximum convenience, and in customized sizes for total design freedom.

For further informations please visit www.invisible-door.com





Sliding door 120x270 finished as the wall








Sliding door 80x210 finished with washable paint







Access panels



Access panels

The invisible *invisible-door* access panel enables to close recesses and technical spaces keeping a seamless continuity between wall and panel, thanks to a frame that perfectly integrates with both masonry and plasterboard and to the use of rollaway adjustable hinges.

Each panel comes with a 19 mm MDF panel, aluminum profile and adjustable hinges. The customer can choose the closing system.

Finishes

The MDF door is supplied as standard with a protective hand. It can be treated according to the customer's or designer's needs, allowing you to elegantly hide technical elements or transform the niches into compartments perfectly enclosed with the wall.

Available sizes

The Invisible-door access panel is available customized up to 1500 mm width and 2700 mm height, with pulling openings on the right and on the left, both in single or double leaf model.

For further informations please visit www.invisible-door.com





extruded aluminium frame

adjustable hinge





Storage wall with flush access panels

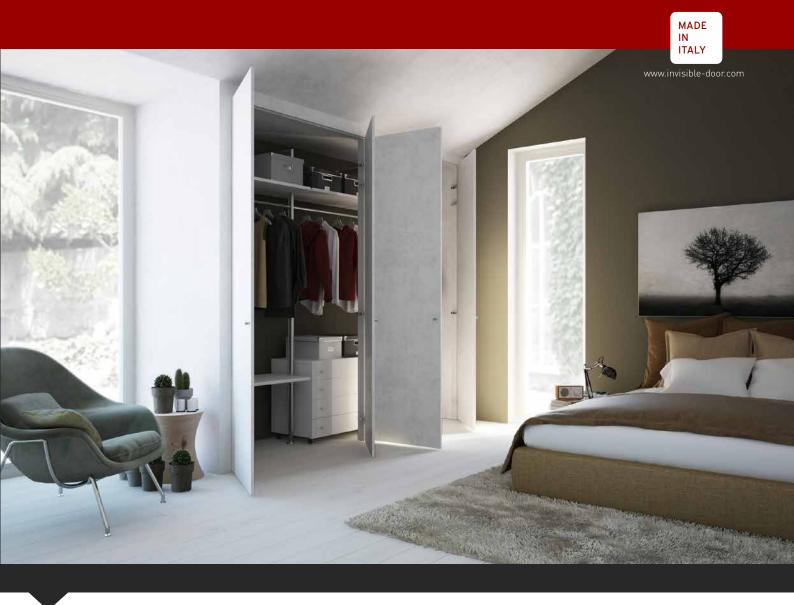
.....





The versions vary in the number of doors and the type of opening available. The invisible-door technical staff is at your disposal to suggest the best solution.





Invisible wardrobes



Invisible wardrobes

Invisible wardrobes are designed to close large compartments such as closet cabinets, storerooms or dispensers.

Each panel comes with a 19 mm MDF panel, aluminum profile and adjustable hinges. The customer can choose the closing system.

Finishes

The MDF door is supplied as standard with a protective hand.

Available sizes

Invisible wardrobes can be custom-made, with doors up to 60cm x 270 cm, without limits in the number of doors provided.

For further informations please visit www.invisible-door.com





extruded aluminium frame

adjustable hinge





4 doors invisible wardrobe



